



Sudden Unexpected Death in Infancy

Workshop 2006

Sponsored by: NZ Child and Youth Mortality Review Committee

Dr Pat Tuohy Chief Advisor on Child Health, MOH



Members of the Committee

- Prof Barry Taylor, Professor of Paediatrics (Chair)
- Dr Ian Hassall, Consultant (Deputy Chair)
- Dr Pat Tuohy, Chief Advisor Child and Youth Health, MOH
- Dr David Tipene Leach, General Practitioner
- Dr Joanne Baxter, Senior Lecturer in Preventive and Social Medicine
- Mr Christopher Morris, Social Worker
- Ms Tracie Mafile'o, Lecturer in Social Work
- Dr Marie Connolly, Chief Social Worker, CYF
- Dr Russell Franklin, Director

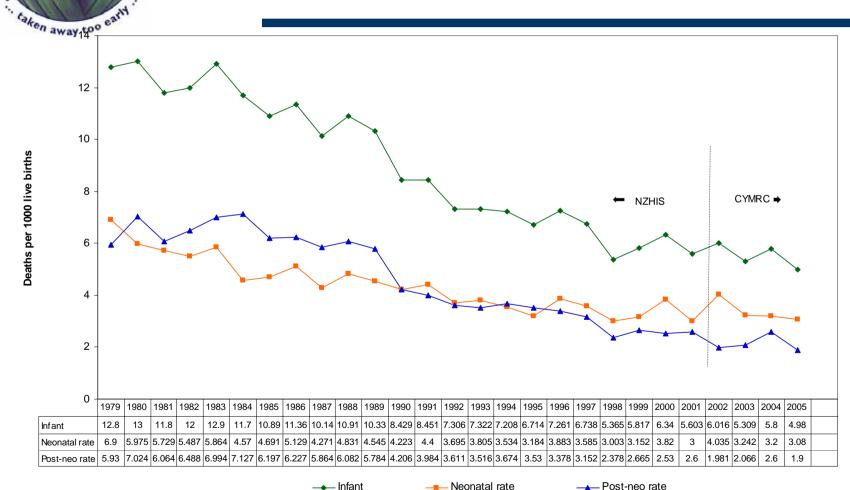


Definitions

- SUDI: Sudden Unexpected Death in Infancy
 - Explained
 - Unexplained
- SIDS: Sudden Infant Death Syndrome
 - No identified cause despite death scene exam, full clinical history and thorough post-mortem.
- Infancy: 0 1 year
 - Neonatal period 0 28 days
 - Post-neonatal period 29 days to 1 yr

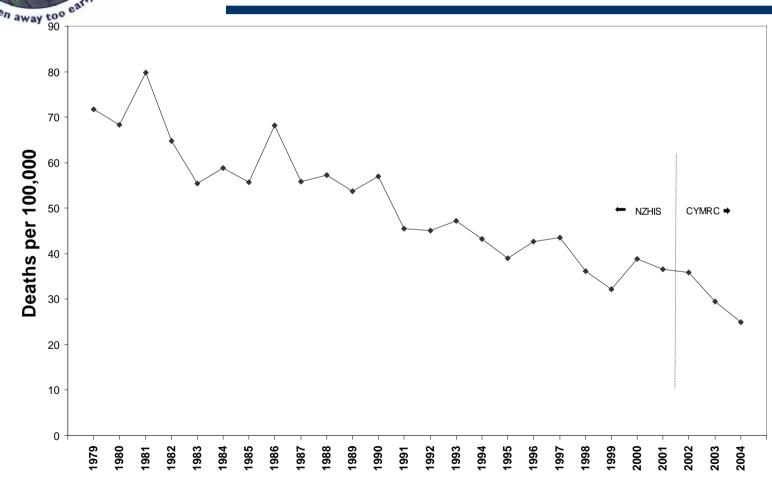


Infant Mortality Rates





1-4 years Mortality rate



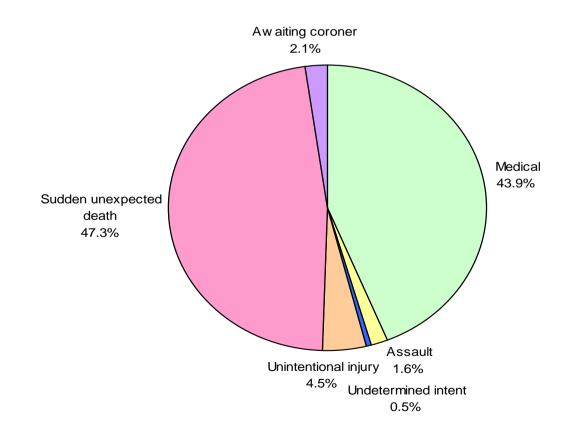


CYMRC Deaths of under 5 year olds

| Year | 0-28 days | 4-52 weeks | 1-4 years |
|------|-----------|------------|-----------|
| 2002 | 218 | 107 | 81 |
| 2003 | 182 | 116 | 66 |
| 2004 | 186 | 151 | 56 |
| 2005 | 178 | 110 | 56 |

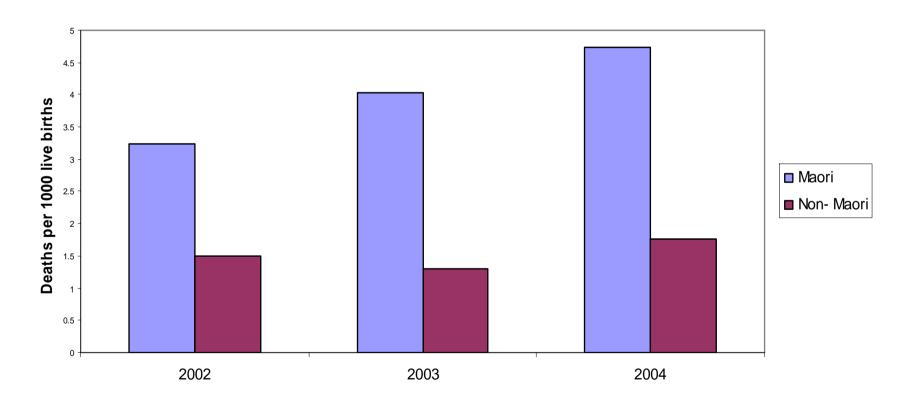


Main Categories of Post-neonatal death



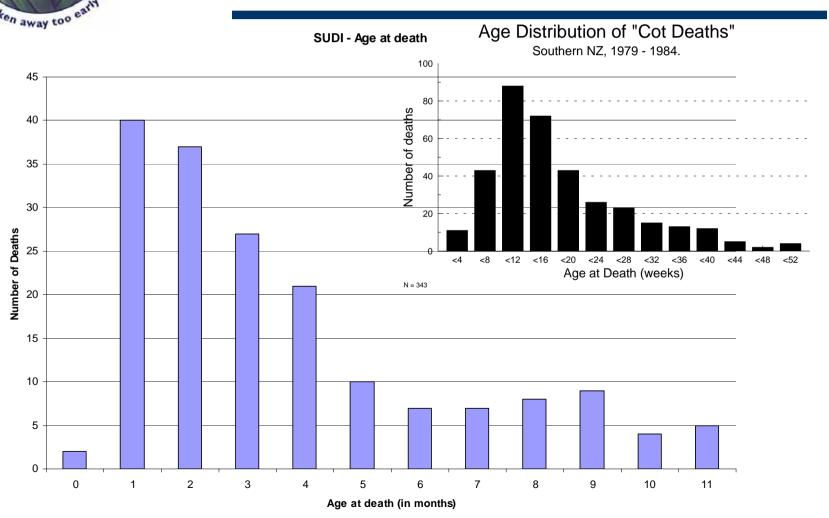


Post-neonatal death rate for Māori and non-Māori





SUDI Age at Death





SUDI Annual Rates

| Ethnicity | | 4 – 52 Weeks | | | | | | 1 – 4 | Years | | |
|-------------------|--------|--------------|--------|------|--------|------|--------|-------|-------|------|-------|
| | 20 | 02 | 20 | 03 | 20 | 04 | Total | 2002 | 2003 | 2004 | Total |
| | Deaths | Rate | Deaths | Rate | Deaths | Rate | Deaths | | | | |
| Maori | 30 | 2.02 | 42 | 2.68 | 44 | 2.45 | 116 | 1 | 2 | 2 | 5 |
| Pacific Island | 7 | 1.21 | 5 | 0.83 | 9 | 1.45 | 21 | | 1 | | 1 |
| Other | 11 | 0.33 | 13 | 0.38 | 16 | 0.45 | 46 | 3 | 2 | 2 | 7 |
| Total | 48 | 0.89 | 60 | 1.07 | 69 | 1.19 | 177 | 4 | 5 | 4 | 13 |



SUDI by Ethnicity and Gender

| Ethnicity | Female | | | Male | | | Total | % |
|----------------|------------|-----------|-------|------------|-----------|-------|-------|------|
| | 4-52 weeks | 1-4 years | Total | 4-52 weeks | 1-4 years | Total | | |
| Maori | 54 | | 54 | 62 | 5 | 67 | 121 | 64% |
| Pacific Island | 13 | 1 | 14 | 8 | | 8 | 22 | 12% |
| Asian | | | | 1 | | 1 | 1 | 1% |
| Other | 12 | 2 | 14 | 27 | 5 | 32 | 46 | 24% |
| Total | 79 | 3 | 82 | 98 | 10 | 108 | 190 | 100% |



SUDI Risk Factors

Risk factors recorded for the 129 SUDI in 2003 and 2004

| Risk Factor | Yes | No | Not recorded | Total |
|----------------------|-----|----|--------------|-------|
| Placed prone | 11 | 43 | 75 | 129 |
| Found prone | 17 | 35 | 77 | 129 |
| Smokers in family | 37 | 9 | 83 | 129 |
| Maternal smoker | 0 | 9 | 120 | 129 |
| Bed share with adult | 25 | 31 | 73 | 129 |



SUDI Risk Factors for 2005

Risk factors recorded for 22 possible SUDI deaths in 2005

| Risk Factor | Yes | No | Not recorded | Total |
|----------------------|-----|----|--------------|-------|
| Placed prone | 4 | 16 | 2 | 22 |
| Found prone | 6 | 13 | 3 | 22 |
| Smokers in family | 19 | 2 | 1 | 22 |
| Maternal smoker | 0 | 2 | 20 | 22 |
| Bed share with adult | 12 | 10 | 0 | 22 |

What do we know about child care practice in babies that have not died

At national level:

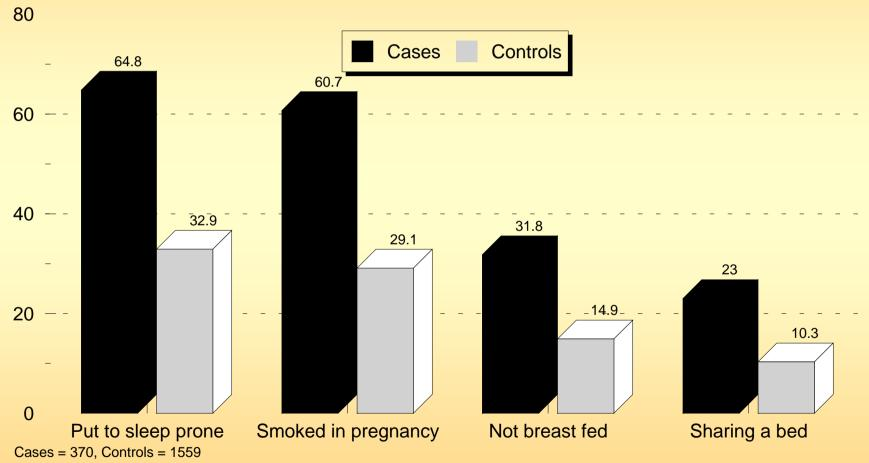
- Original Cot death Study data (1997 1999)
- Followup study
- Well-child provide data on breast feeding

- Otago
- ?Auckland
- ?0thers??

NZ National Cot Death Study

Child Care Practice

Percent of cases or controls



What do we know about child care practice in babies that have not died

At national level:

- Original Cot death Study data (1987 1990)
- Followup study (1992 1993)
- Well-child provide data on breast feeding

- Otago surveys in 1999 and 2002/3
- ? Others in Auckland and elsewhere.

Telephone survey of families with 1 month old babies 412 parents - July 1999

- **ℚ Response rate 76%**
- **№ Sleep position never placed prone 88.1%**
- **№ Bottle fed from birth 11.2%**
- **& Sheep skin under baby 17.7%**
- **Note:** Polythene mattress cover 4.9%

Irritable Baby study - Rachel Sayers

August 2001 and May 2002

| | n | Recruitment |
|------------------------------|------|-------------------------|
| Families approached re study | 1186 | |
| Newborn Questionnaire | 785 | 66.2% (Response rate) |
| 9-week Questionnaire | 650 | 82.8% (Completion rate) |

Smoking at time of birth

Maternal Smoking (n=783):

| | n | % |
|--------------------|-----|------|
| Has never smoked | 448 | 57.2 |
| Does not smoke now | 219 | 28.0 |
| Current smoker | 116 | 14.8 |

Sleep Position at 9 weeks

Sleep Position (n= 586):

| | n | % |
|----------------------------|-----|------|
| Supine | 362 | 61.8 |
| Side | 123 | 21.0 |
| Prone | 3 | 0.5 |
| Supine and Side | 83 | 14.2 |
| Any combination with Prone | 15 | 2.6 |

Pacifier Use

Pacifier Use (n= 642):

| | n | % |
|-------------------|-----|------|
| Pacifier Used | 121 | 18.8 |
| Pacifier not used | 521 | 81.2 |

Bedsharing

Usual Sleeping Place (n= 642; more than one response sometimes given):

| | n | % |
|------------------|-----|------|
| Anywhere | 92 | 14.3 |
| Own Bassinet/Cot | 528 | 82.2 |
| Parents Bed | 99 | 15.4 |
| Pram | 199 | 31.0 |
| Car Seat | 245 | 38.2 |
| Hammock | 5 | 0.78 |
| Front/Back Pack | 71 | 11.1 |
| Other | 47 | 7.3 |

Results

New Participants and Non-participants

- 464 decided not to participate
- Information on type of delivery available for 335
- Information on parity available for 324
- No significant differences in either delivery or parity between
 non-participants and those who completed one or both questionnaires.

Results

Q Completers and Non-completers

- 650 completed Nine-week Questionnaire, 135 did not
- Significant differences between 2 groups were:
 - » Gestation
 - » Birth weight
 - » Parental age
 - » Smoking
- Non-significant differences
 - » Age of baby when birth questionnaire completed
 - » Gender of baby

Results

Newborn Questionnaire

- 785 completed
- 418 males (53.2%); 367 females (46.8%)
- Average age 4.7days
- Mean:

» Gestation: 39 weeks

» Birth weight: 3388g

» Maternal age: 30.5

» Paternal age: 32.7

– 14.8% mothers current smokers



Why this workshop?

- Our SUDI rates are high in comparison with other countries
- The disparity between Māori and others is highest for this cause of death (up to 70% of deaths)
- We are over-due to examine what we could do better.
- There may be other risk factors to deal to